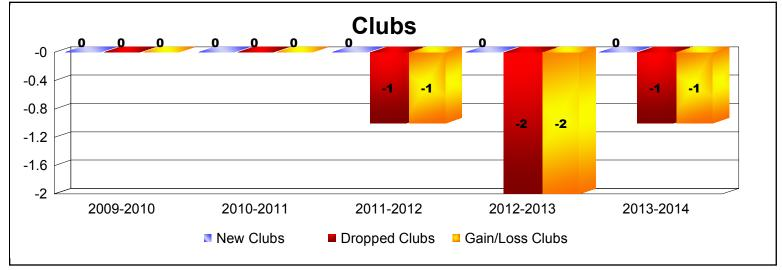
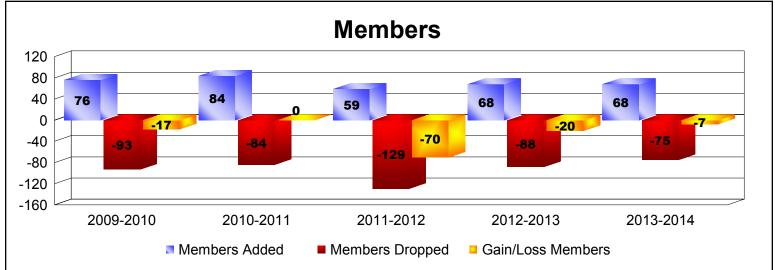
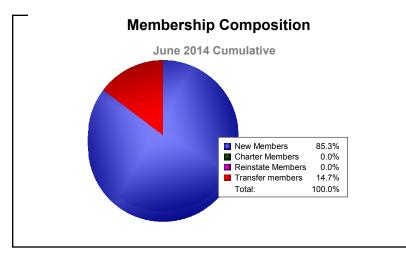
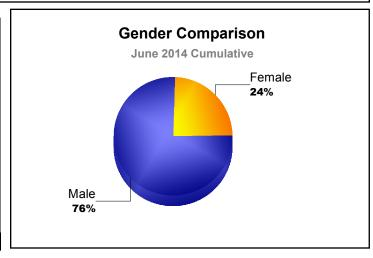
District 101GD As of June 2014 Cumulative

Year	New Clubs	Dropped Clubs	Gain/ Loss Clubs	New Members	Charter Members	Reinstate Members	Transfer Members	Total Member Added	Total Members Dropped	Gain/ Loss Members
2009-2010	0	0	0	73	0	2	1	76	-93	-17
2010-2011	0	0	0	81	0	1	2	84	-84	0
2011-2012	0	-1	-1	57	0	0	2	59	-129	-70
2012-2013	0	-2	-2	64	0	1	3	68	-88	-20
2013-2014	0	-1	-1	58	0	0	10	68	-75	-7
Average	0	-1	-1	67	0	1	4	71	-94	-23









MBR0065 Page 1 of 1 9/2/2014 12:32:45PM